VTD SERIES

DC Voltage Transducers

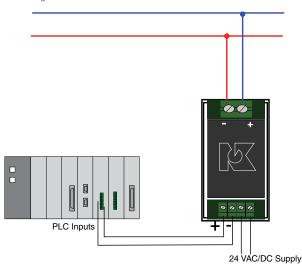
VTD Series Voltage Transducers are high-performance transducers for sensing voltage in DC powered installations. Applicable for use on circuits to 600 VDC, VTD voltage transducers provide fully isolated 0-5 VDC, 0-10 VDC, and 4-20 mA outputs proportional to rated nominal voltage in DC circuits. Housed in a slim, compact, easy-to-install DIN rail mounted case, the VTD Series comes in a variety of nominal voltages.



Voltage Monitoring

- Detect below normal or "brown out" voltage conditions; protect against possible motor overheating.
- · Identify conductor loss conditions by detecting voltage reduction in one motor lead.
- · Monitor over voltage conditions associated with regenerative voltage to help in diagnosing/avoiding motor drive issues.
- Detect voltage conditions that may cause stress or damage to soft starter components (SCRs).

DC Voltage Transducer Control



 For additional Application Examples, go to www.nktechnologies.com/applications



Voltage Transducer Features

Accurate Output

• Several ranges available for your application, from 0–15 VDC to 0-600 VDC.

Standard Current and Voltage Sensor Outputs

· Industry standard outputs makes use with existing controllers, data loggers and SCADA equipment easy and reliable.

Input/Output Isolation

• Input and Output circuitry electrically isolated for improved safety of use.

Compact DIN Rail Mounted Case*

• Space saving 35 mm wide enclosure mounts quickly for an attractive installation.

UL/cUL and CE Approved

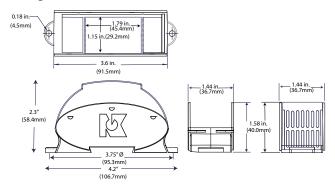
· Accepted worldwide.

*For information on the DIN rail accessories kit, see page 128.

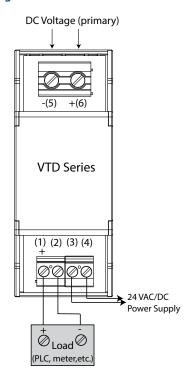




Voltage Transducer Dimensions



Voltage Transducer Connections



Voltage Transducer Specifications



	· · · · · ·
Power Supply	24 VAC/DC (20–45 DC, 22–38 VAC)
Input Range	15 V, 25 V, 50 V, 150 V, 300 V, 600 VDC
Power Consumption	<2 VA
Output	• 4–20 mA (capped at 24 mA max.) • 0–5 VDC (capped at 5.75 VDC), • 0–10 VDC (capped at 11.5 VDC)
Output Loading	• 4–20 mA output: $<$ 500 Ω • 0–5/10 VDC output: $>$ 10 K Ω
Response Time	250 ms (90% step change)
Accuracy	<1%
Isolation Voltage	UL listed to 1270 VAC, tested to 5 KV
Frequency Range	DC
Case	UL94 V-0 Flammability Rated
Mounting	DIN rail or panel mounting
EMC/Immunity	EN50081-1, EN50082-2
Ripple	<1% (peak to peak)
Environmental	-4 to 122°F (-20 to 50°C) 0–95% RH, non-condensing
Listings	UL/cUL, CE

Voltage Transducer Ordering Information

Sample Model Number: VTD1-420-24U-DIN DC voltage transducer with 25 V range, standard 4–20 mA proportional output; 24 V externally powered with a DIN rail compatible case.

	(1)		(2)			(3)			(4)					
VTD		-				-	2	4	J	_	D	-	N	

(1) Nominal Range

0	0–15 VDC
1	0-25 VDC
2	0-50 VDC
3	0-150 VDC
4	0-300 VDC
5	0-600 VDC

(2) Output Type

005	0-5 VDC
010	0-10 VDC
420	4–20 mA

(3) Supply Voltage

24U 24 VAC/DC external power supply	
-------------------------------------	--

(4) Mounting

	· ·
DIN	DIN rail compatible





